



CLIENT PORTAL

ROADMAP - 2019

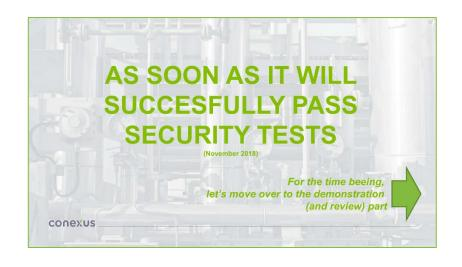
Current situation

LAST MEETING:

We finished our last presentation with this slide:

TODAY:

- The portal is available for network users from 01.02.2019.;
- First successful connections to the portal



The road to production environment for us have been more challenging than expected.

conexus

Main portal characteristics

- Two-factor authentication for portal users (password+certificate);
- Possible multiple user accounts per network user (after first step user rights segregated only on network user level);
- One home page four screens (with focus on current gas day);
- Initially five detailed screens with transmission data, two with storage data;
- Bilingual interface (Latvian/English);
- Measurement units switch (kWh/MWh/GWh – with exclusions);
- Flexible period selection (where reasonable);
- AJAX design with dynamic graph and bar selection, automatic scaling, tooltips.



Available data in the portal. (1st step)

Network users can view their:

- Balance positions;
- Booked capacities by products;
- Nominations;
- Allocations;
- Storage overview.

Data update interval:

↓ up to 2 minutes

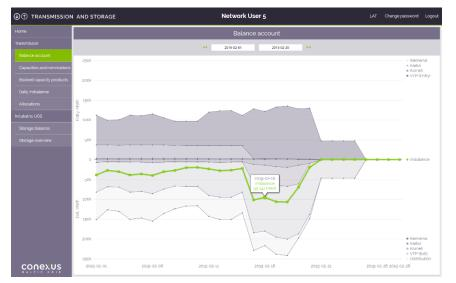
Data update interval:

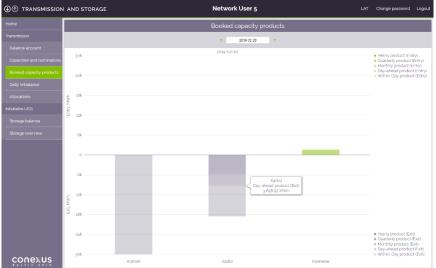
↓ up to 2 minutes



Home screen.

Screenshots

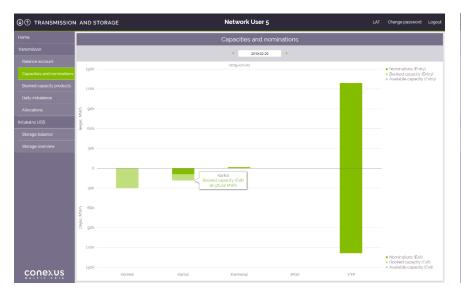


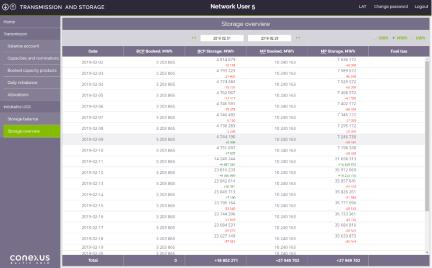


Balancing screen.

Capacity screen.

Screenshots. Continued





Nominations screen.

UGS (Storage) screen.



Roadmap for 2019. (2nd step)

Project current development <u>stopped</u> until common balancing zone with Estonia.

Maintenance requests:

- Additional UGS capacity products;
- Nominations to exit with DSO;
- ... requests from network users.

Additional authentication methods:

Smart ID under initial evaluation.

Support for current portal users:

Issues with two-factor authentication.



QUESTIONS?



Jānis Vilims, head of IT division, janis.vilims@conexus.lv, (+371) 67087987